

DATE:

Ø3/8

CHECKED:

## HRL-0100-1 HEATLESS DESICCANT AIR DRYER GENERAL ARRANGEMENT

REV.

FRACTIONS =± 1/4 "

**TOLERANCES UNLESS** 

OTHERWISE SPECIFIED:

ANGLES  $=\pm$  3° INCHES = $\pm$  1/2 "

FINISH = 250

REV. ECO.

1304

Н

THE SPECIFICATIONS AND DRAWINGS DISCLOSED HEREIN ARE THE SOLE PROPERTY OF ALTEC AIR, AND SHALL NOT BE COPIED OR USED AS THE BASIS FOR SALE OR MANUFACTURE WITHOUT EXPRESS WRITTEN PERMISSION.

**REVISION LOG** DESCRIPTION DATE APPROVED PRODUCTION UPDATES 8/29/2022

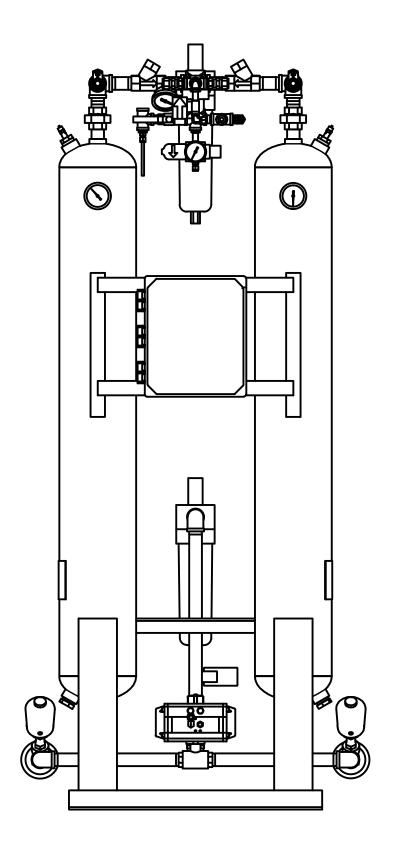
WS

AT20-522 DATE: 2/24/2015

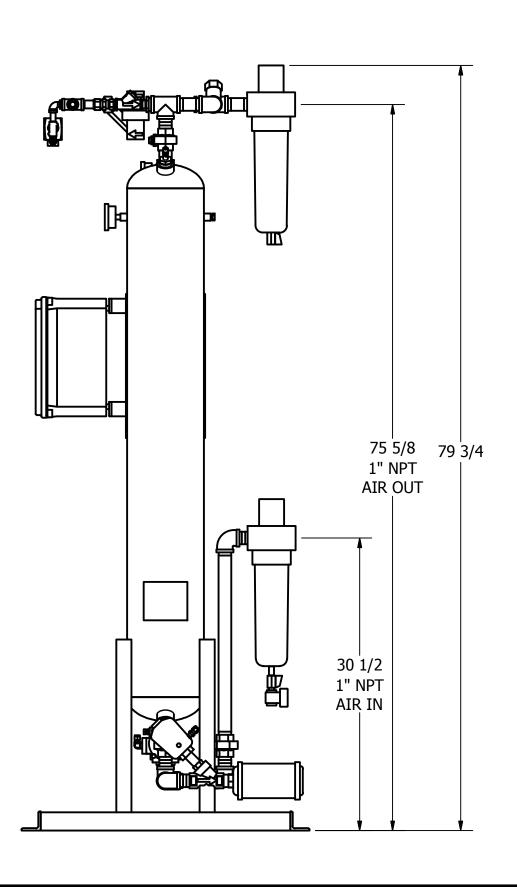
DRAWING NO.

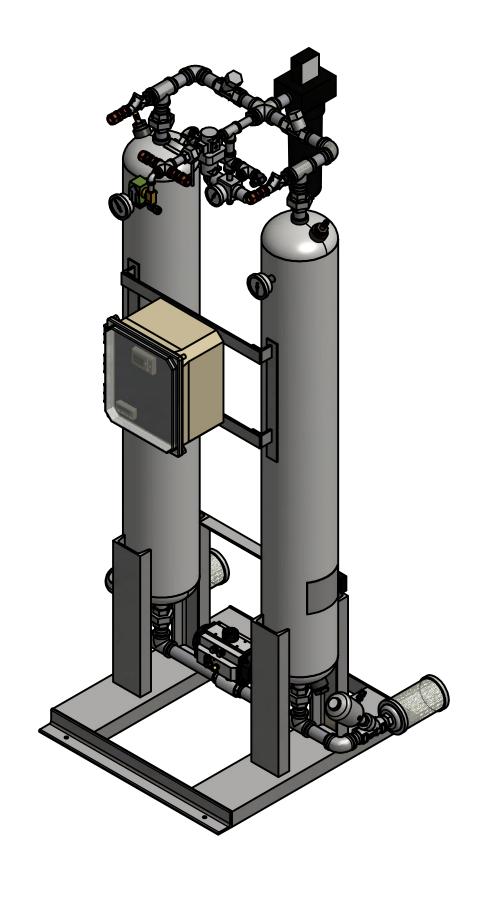
SHEET: 1 OF 2 SCALE: N/A

13 1/4 28 1/2 30



-20 3/8--26 3/8--36 1/4-





**PRELIMINARY** 



DATE:

CHECKED:

## HRL-0100-1 HEATLESS DESICCANT AIR DRYER **GENERAL ARRANGEMENT**

DRAWING NO. AT20-522

SHEET: 2 OF 2

**TOLERANCES UNLESS** OTHERWISE SPECIFIED:

FRACTIONS =± 1/4 "

ANGLES = $\pm$  3° INCHES = $\pm$  1/2 "

Н

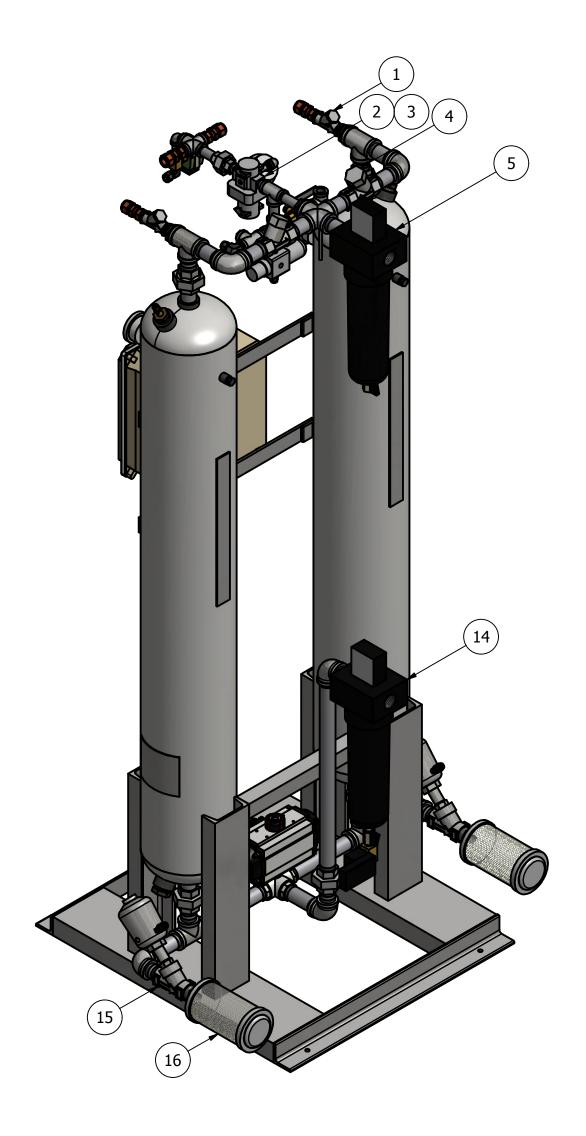
FINISH = 250

REV.

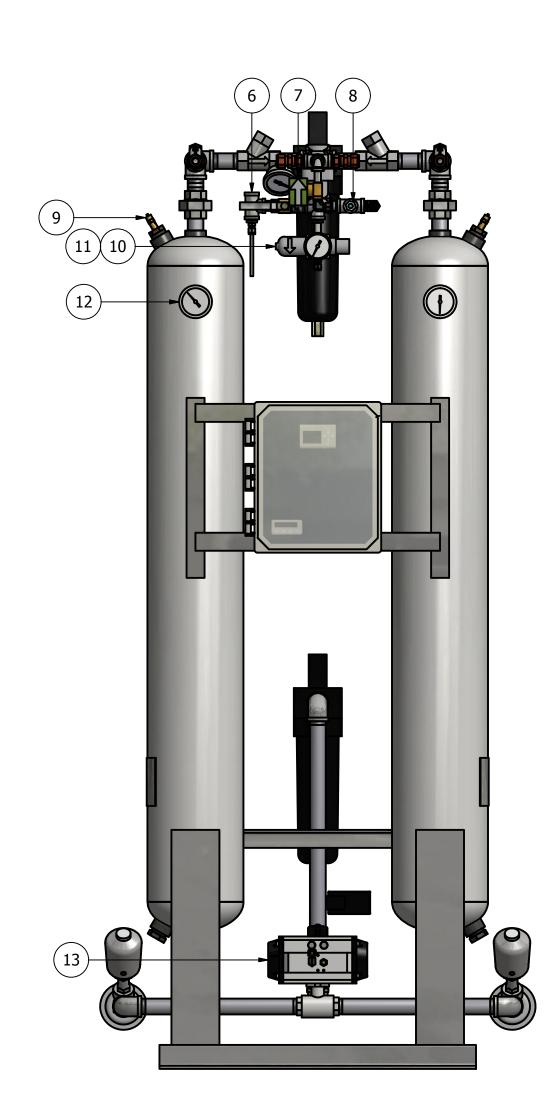
THE SPECIFICATIONS AND DRAWINGS DISCLOSED HEREIN ARE THE SOLE PROPERTY OF ALTEC AIR, AND SHALL NOT BE COPIED OR USED AS THE BASIS FOR SALE OR MANUFACTURE WITHOUT EXPRESS WRITTEN PERMISSION.

**REVISION LOG** DESCRIPTION REV. ECO. DATE APPROVED PRODUCTION UPDATES 8/29/2022 1304 WS

PARTS LIST		
ITEM	QTY	DESCRIPTION
1	2	CHECK VALVE, PURGE
2	1	PRESSURE REGULATOR, PURGE
3	1	PRESSURE GAUGE, PURGE
4	2	CHECK VALVE, OUTLET
5	1	PARTICULATE AFTER-FILTER
6	1	DEW POINT MONITOR (OPTIONAL)
7	1	SOLENOID VALVE, REPRESS
8	1	MOISTURE INDICATOR
9	2	RELIEF VALVE, TANK
10	1	PRESSURE REGULATOR, CONTROL
11	1	PRESSURE GAUGE, CONTROL
12	2	PRESSURE GAUGE, TANK
13	1	3-WAY BALL VALVE, INLET
14	1	COALESCER PRE-FILTER
15	2	ANGLE BODY VALVE, EXHAUST
16	2	MUFFLER, EXHAUST
17	110 LBS	DESICCANT



SCALE: N/A



**PRELIMINARY**